Selene Selene 47 Ocean Explorer Legacy Price

Base Price

Specifications

Length Overall	51'6"
BEAM	15'8"
Dry Weight	
Tested Weight	
Draft	
Draft Up	
Draft Down	
Air Draft	
Deadrise/Transom	
Max Headroom	
Bridge Clearance	23'3"
Weight Capacity	
Person Capacity	
Fuel Capacity	1,200 Gallons

Water Capacity	210 Gallons
Length on Trailer	
Height on Trailer	
Trailer Weight	
Total Weight	
Aft Deck	
Salon Inside Width	
Salon Fore & Aft	
Salon Height	
Salon Volume	
Galley Volume	
Master SR Width	
Master SR fore & Aft	
Master SR Overhead	
Master SR Volume	
Eng. Room Volume	


Acceleration Times & Conditions

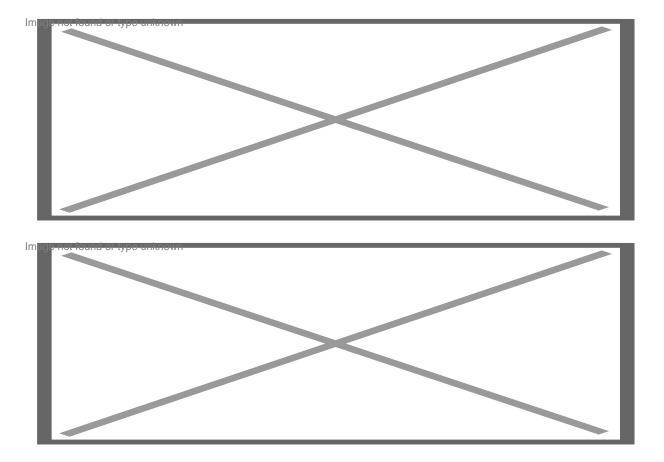
Time to Plane	
0 to 20	
Ratio	
Props	
Load	
Climate	

Builders Commentary

The Selene 47 is a larger sister to the ground-breaking Selene 43. The Selene 47 enjoys the many benefits of the larger design including a roomier salon, more height in the engine room, a commissary, and lazarette. The Cruiser Stern[™] extended waterline also gives the yacht a 9 knot cruising speed with excellent fuel economy. The galley is offset to starboard, as is the settee in the pilothouse. Both changes create a much roomier feel in the salon and pilothouse respectively. A small helm chair can be installed at the lower helm. The Selene 47 was designed with the long-range cruising couple in mind. With its two staterooms and two heads, the yacht is also a good family cruiser. The stability of the Selene 47 is evident even in a choppy sea. With a range of not less than 2,000NM, the yacht is capable of ocean passages like any other Selene.


Layout

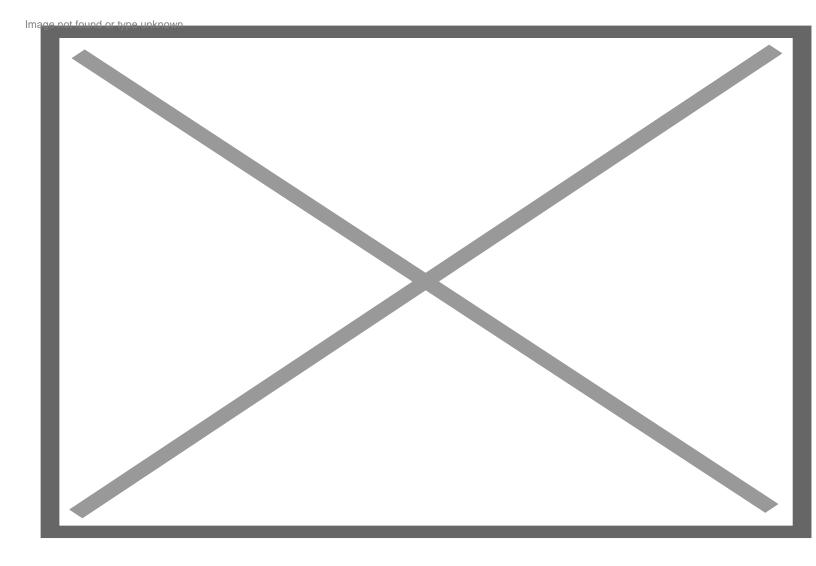


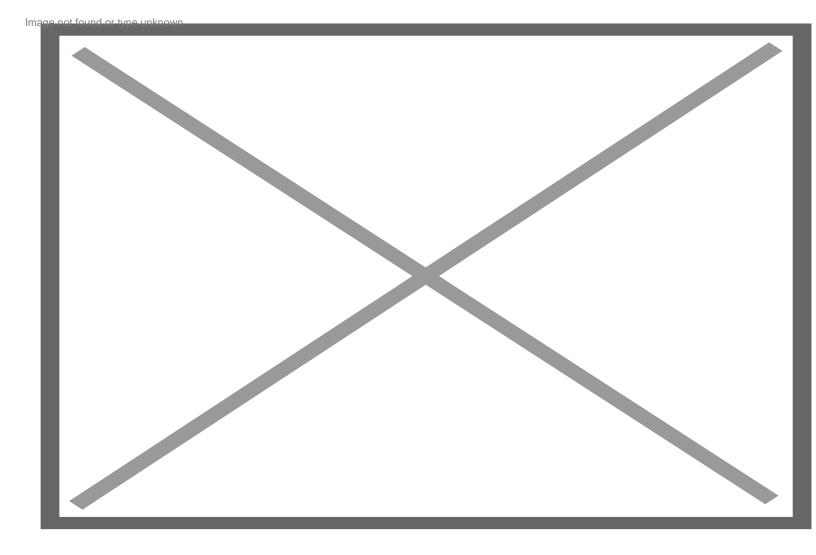



Interior


All Rights Reserved © 2024 BoatTEST.com, LLC

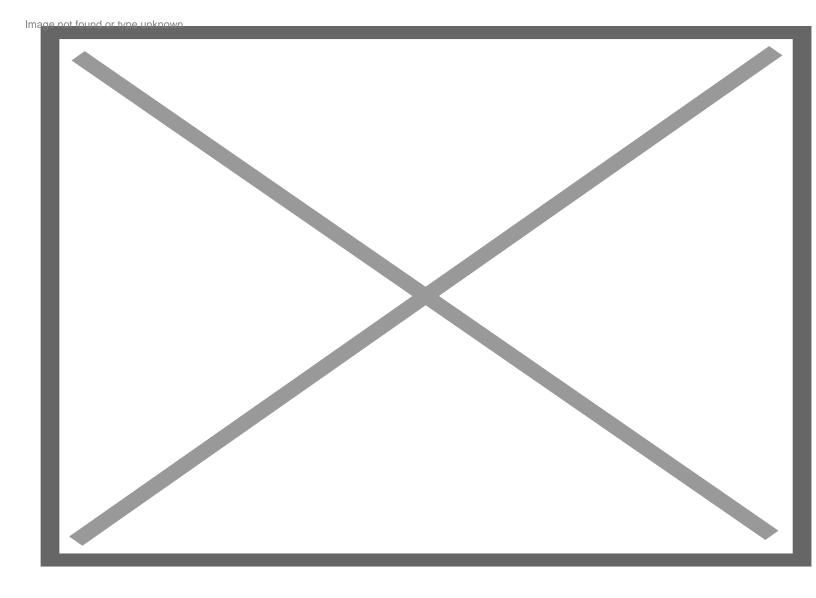


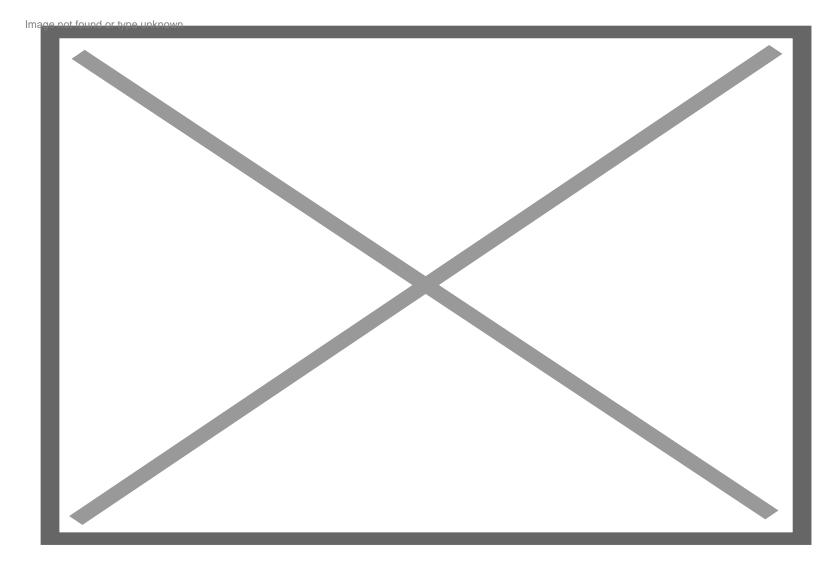















All Rights Reserved © 2024 BoatTEST.com, LLC