# Bayliner DX2000 (2020-)

## **Price**

**Base Price** 

# **Specifications**

| Length Overall   | 19' 6" 5.95 m      |
|------------------|--------------------|
| BEAM             | 8' 1" 2.46 m       |
| Dry Weight       | 2,810 lbs 1,275 kg |
| Tested Weight    |                    |
| Draft            | 3' 0" .91 m        |
| Draft Up         |                    |
| Draft Down       |                    |
| Air Draft        |                    |
| Deadrise/Transom | 19-degrees         |
| Max Headroom     |                    |
| Bridge Clearance |                    |
| Weight Capacity  | 1,556 lbs 706 kg   |
| Person Capacity  | 10                 |
| Fuel Capacity    | 35 gal. 132.5 L    |

| Water Capacity       |  |
|----------------------|--|
| Length on Trailer    |  |
| Height on Trailer    |  |
| Trailer Weight       |  |
| Total Weight         |  |
| Aft Deck             |  |
| Salon Inside Width   |  |
| Salon Fore & Aft     |  |
| Salon Height         |  |
| Salon Volume         |  |
| Galley Volume        |  |
| Master SR Width      |  |
| Master SR fore & Aft |  |
| Master SR Overhead   |  |
| Master SR Volume     |  |
| Eng. Room Volume     |  |

## **Acceleration Times & Conditions**

| Time to Plane |  |
|---------------|--|
| 0 to 20       |  |
| Ratio         |  |
| Props         |  |
| Load          |  |
| Climate       |  |

## **Builder Commentary**

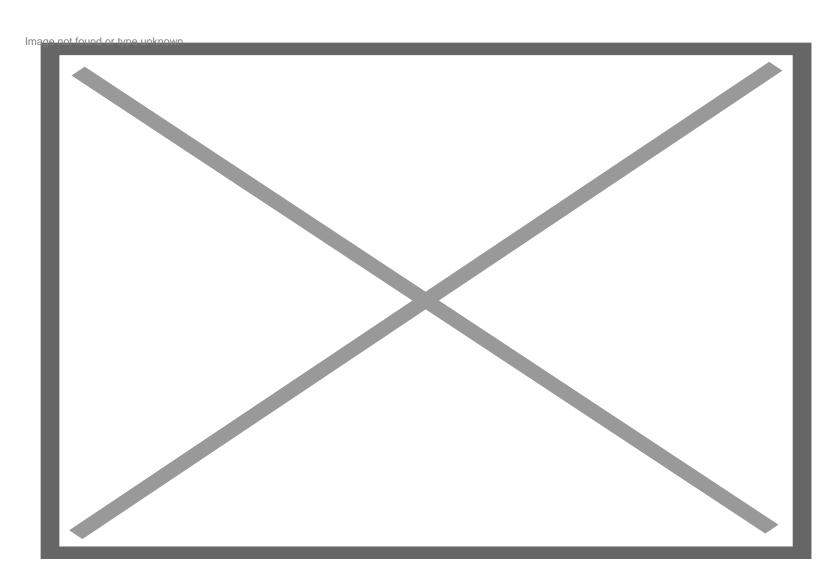
This versatile outboard model offers three interior floorplan options to suit your family's needs. Choose from a side console layout with maximum seating, side console with an entertainment center and sink, or a dual console cockpit with full windshield. All three interiors feature rich upholstery with custom stitching and a transitional aft lounger for total comfort. The exterior is equally appealing thanks to sleek hull sculpting and stylish shear lines.


## Layout


ayoutsfound or type unknown

## **Interior Gallery**

not found or type unknown







# **Boat Details STANDARD FEATURES**

## LAYOUT

· Maximum Seating Layout

### COCKPIT

- · Integrated Cooler
- · Standard Speakers (2)
- · Cup Holders (4)

- · Grab Handles (5)
- · Mooring Cleats (6)
- Fuel Fill w/ Integrated Vent
- Helm Seat w/ 180 Degree Swivel
- · In-Floor Ski/Wakeboard Storage
- · Waterproof 120-Watt AM/FM Stereo w/ MP3 Capability

#### **ELECTRICAL SYSTEM & ENGINE COMPARTMENT**

- Battery Switch
- 500 GPH Bilge Pump (Manual)

#### HELM

- · Multi-Function Gauges w/ Fog-Resistant Glass Lenses: Fuel, Speedometer, Tachometer, Voltmeter
- · 12V Accessory Outlet
- 12V Horn
- Side-Mounted Engine Controls w/ Trim & Tilt Switch in Handle
- · Tilt Steering
- Custom Sport Steering Wheel
- Mechanical Cable Steering (Outboard Models)
- · Analog Trim Indicator

#### **HULL AND DECK**

- Bow & Transom Eyes (3)
- 12V Navigation Lights
- Bow Ladder w/ Hinged Lid

- Anchor Locker
- · Fiberglass Floor Liner
- Helm Windscreen
- Swim Platform w/ Telescoping Ladder
- · Aerated Livewell Under Rear Bench Seat

#### INTERIOR COLOR

- Graphite (Gray & White)

#### **COLOR SELECTIONS**

- Solid Hull Colors: White, Black, or Gray

## **OPTIONS**

#### LAYOUT

- Entertainment Layout w/ Integrated Sink
- Dual Console Layout w/ Windshield

#### **ELECTRICAL SYSTEM & ENGINE COMPARTMENT**

- 500 GPH Bilge Pump (Automatic) I

#### INTERIOR COLOR

- · Chestnut Interior Exchange COLOR SELECTION
- · Two-Tone Hull Colors: White w/ Blue, Black, or Gray Hull Stripe

#### POWER STEERING OPTIONS

Hydraulic Steering System (115 HP and Below)

#### WATER SPORT OPTIONS

- Ski Tow Pylon
- · Xtreme Tower w/ Integrated Bimini Top
- Wakeboard Rack (1x or 2x)

#### STAINLESS STEEL PACKAGE

· Stainless Package (Cup Holders, Fuel Fill, Thru Hull, Horn Vent, Bow Hatch, Latches, Rub Rail)

#### **COCKPIT FLOOR COVERING OPTIONS**

- Snap-In Seagrass Woven Floor Covering (Teak or Gray)
- Cockpit Flooring Mat (Teak or Gray)

#### **CANVAS OPTIONS**

- Bimini, 6' Top w/ Boot
- Snap-On Bow Well & Cockpit Cover (Windshield or Non-Windshield)

#### **CONVENIENCE OPTIONS**

- Transom Shower w/ On-Demand Water System
- · Portable Head

#### **ADDITIONAL OPTIONS**

- · High Altitude Prop
- Digital Depth Indicator

#### SEATING & UPHOLSTERY

- Bow Wind Block (Requires Bow Filler Cushion)
- Bow Filler Cushion

#### FISHING OPTIONS

MotorGuide Freshwater Trolling Motor

- · Lowrance Elite 3x Fishfinder
- Bow Casting Platform & Seat
- · Dual Battery w/ 24V Plug
- Trolling Motor Bracket w/ 24V Plug

#### SWIM PLATFORM OPTIONS

- Swim Platform Extension
- · Swim Platform Mat (Teak or Gray)

#### TRAILER

- Single Axle Painted Trailer w/ Brakes and Swing Tongue (Black)
- Single Axle Galv Trailer w/ Brakes & Swing Tongue