# **Bayliner VR4 (2020-)**

# **Price**

**Base Price** 

# **Specifications**

Length Overall	18'7" 5.7 m
BEAM	7' 6" 2.26 m
Dry Weight	2260 lbs. 1,025 kg
Tested Weight	
Draft	2' 10" .86 m
Draft Up	
Draft Down	
Air Draft	
Deadrise/Transom	19-degrees
Max Headroom	
Bridge Clearance	
Weight Capacity	
Person Capacity	7
Fuel Capacity	33 gal125 l

Water Capacity	
Length on Trailer	
Height on Trailer	
Trailer Weight	
Total Weight	
Aft Deck	
Salon Inside Width	
Salon Fore & Aft	
Salon Height	
Salon Volume	
Galley Volume	
Master SR Width	
Master SR fore & Aft	
Master SR Overhead	
Master SR Volume	
Eng. Room Volume	

# **Acceleration Times & Conditions**

Time to Plane	
0 to 20	
Ratio	
Props	
Load	
Climate	

## **Builder Commentary**

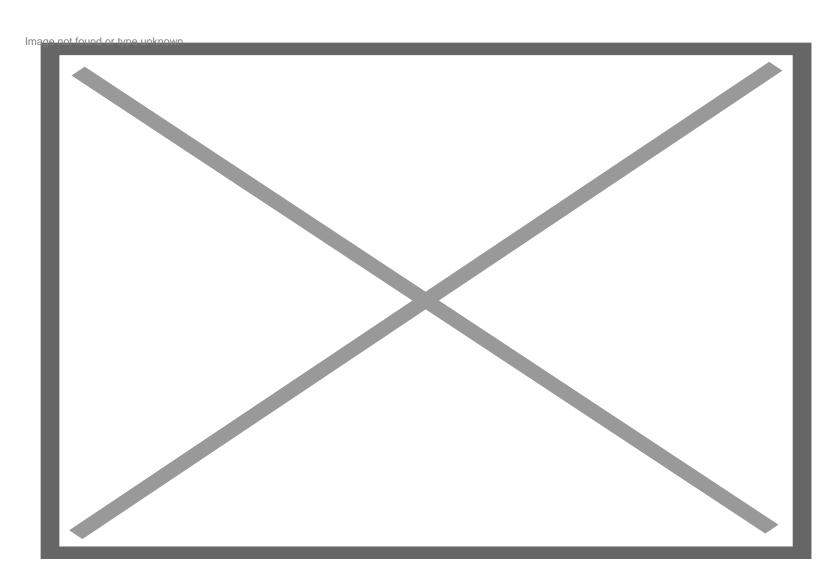
The latest in our VR Series of highly evolved bowriders, the VR4 is easy to tow, launch and store—and really fun to use. The smallest VR Series model delivers plenty of interior space thanks to our BeamForward™ design, which carries the full beam further forward for more comfort and capacity than traditional pointed bows. Our AftAdvantage™ design increases the rear seating area by shifting it to the aftmost point of the running surface, allowing the swim platform to extend beyond that. That means more room for comforts like movable backrests for versatile seating configurations, available bow wind block and optional filler cushion that together create an additional bow seat, optional sun pad cushion inserts that expand the sunbathing area, and plenty of convenient storage throughout.


# Layout


awout found or type unknown

# **Interior Gallery**

paw not found or type unknown







bookpit found or type unknown

# **Boat Details STANDARD FEATURES**

COCKPIT

· Standard Speakers (2) · Cup Holders (6) · Grab Handles (6) Mooring Cleats (4) Fuel Fill w/ Integrated Vent - Glove Box Cockpit Table · Helm Seat w/ 180° Swivel In-Floor Ski/Wakeboard Storage · Waterproof 120-Watt AM/FM Stereo w/ mp3 Capability ELECTRICAL SYSTEM & ENGINE COMPARTMENT Battery Switch - 500 GPH Bilge Pump (Automatic) - 12V Blower HELM · Multi-Function Gauges w/ Fog-Resistant Glass Lenses: Fuel, Speedometer, Tachometer, Voltmeter - 12V Accessory Outlet - 12V Horn · Analog Trim Indicator · Side-Mounted Engine Controls w/ Trim & Tilt Switch in Handle · Tilt Steering Custom Sport Steering Wheel · Hydraulic Steering System (115 HP and Below Outboard Only) - Rack & Pinion Power Steering (Sterndrive Only)

#### HULL AND DECK

- Bow & Transom Eyes (3)
- 12V Navigation Lights
- · Fiberglass Floor Liner
- Sport Windshield w/ Opening Center Panel
- Swim Platform w/ Telescoping Ladder
- · Anchor Roller

### INTERIOR COLOR

Almond

## **COLOR SELECTION**

- Two-Tone Hull Colors: White w/ White, Grey, Dark Blue, Black or Taupe GRAPHIC OPTIONS
- Boot Stripe: Dark Grey, Dark Blue, Silver, Orange, or Red

## **OPTIONS**

#### **ENGINE OPTIONS**

- · 150 HP XL EFI Mercury FourStroke Outboard
- · 170 HP OSD 2.0L Diesel Sterndrive (Alpha 1 Outdrive) HELM
- · 7" Glass Dash w/ Mercury Vessel View HULL AND DECK
- · Secure Eye · Bottom Paint · Swim Platform Mat (Teak)
- Transom Shower w/ On-Demand Water System INTERIOR COLOR
- Desert Sand

## WATER SPORTS OPTIONS

- Ski Tow Pylon (Outboard Only)

## COCKPIT FLOOR COVERING OPTIONS

- Cockpit Flooring (Teak Mat)

## **ADDITIONAL OPTIONS**

- · Digital Depth Indicator
- · Oil Drip Pan (Sterndrive Only) PREFERRED

## PACKAGE W/ CARPETS

- · Teak Table
- · Stainless Steel Pack
- Sisal Design Carpet Runners
- · LED Cup Holder Lights

## PREFERRED PACKAGE

- · Teak Table
- · Stainless Steel Pack
- · LED Cup Holder Lights BIMINI PACKAGE
- Bimini Top w/ Boot
- Cockpit Cover
- Bow Well Cover

## CONVERTIBLE TOP PACKAGE

- · Convertible Top
- Side Curtains
- Cockpit Cover

- Bow Well Cover

## WAKEBOARD TOWER PACKAGE

- · Tower w/ Integrated Bimini Top
- · Cockpit Cover
- Bow Well Cover

## **CUSHION PACKAGE**

- · Helm Bucket Seat Upgrade
- Bow Filler Cushion w/ Bow Wind Block
- · Aft Filler Cushion
- · Starboard & Port Filler Sunpads