Tiara 34 LS (2020-)

Price

Base Price

Specifications

Length Overall	34' 9" 10.36 m
BEAM	11' 3.35 m
Dry Weight	13,800 lbs 6260 kg
Tested Weight	
Draft	
Draft Up	
Draft Down	
Air Draft	
Deadrise/Transom	22-deadrise
Max Headroom	
Bridge Clearance	
Weight Capacity	
Person Capacity	
Fuel Capacity	200 gallons 757 L

Water Capacity	30 gallons 114 L
Length on Trailer	
Height on Trailer	
Trailer Weight	
Total Weight	
Aft Deck	
Salon Inside Width	
Salon Fore & Aft	
Salon Height	
Salon Volume	
Galley Volume	
Master SR Width	
Master SR fore & Aft	
Master SR Overhead	
Master SR Volume	
Eng. Room Volume	

Acceleration Times & Conditions

Time to Plane	
0 to 20	
Ratio	
Props	
Load	
Climate	

Builder Commentary


COMPLETE WITH WALK-AROUND CAPABILITIES, OUTDOOR GALLEY AND CONVERTIBLE SUN PAD, THE 34 LS CONTINUES TO DEFINE LUXURY DAY YACHTING. CAPTAIN AND GUESTS WILL ENJOY MULTIPLE LOUNGING SPACES AND SOCIAL ZONES, OFFERING RELAXATION AND FUN WHILE ON THE WATER. INTERIOR, GUESTS WILL FIND A QUIET REFUGE COMPLETE WITH SLEEPING ACCOMMODATIONS AND HEAD. ATHLETIC, SLEEK STYLING COMBINED WITH THRILLING PERFORMANCE ENSURES ONE EXCITING DAY ON THE WATER AFTER ANOTHER.


PAIRED WITH YAMAHA OR MERCURY® PROPULSION, THE 34 LS IS READY TO PERFORM. OUTFITTED WITH GLASS COCKPIT INTEGRATED ELECTRONICS AND THE LATEST GARMIN® MARINE NAVIGATION SYSTEMS, CAPTAINS WILL ENJOY THE EASE OF USE AND NAVIGATION ABOARD.


Layout


ayout found or type unknown


Interior Gallery














Boat Details

HULL AND DECK FEATURES

- Tiara Sports' Transferable Limited Warranty: Five Years on Hull and Deck; Two Years on Accessories.
- Hand Laminated Hull with Gelcoat Outer Layer, Balsa Cored Hullsides, Engineered Fabrics and Premium Resin
- Hand Laminated Deck with Gelcoat Outer Layer, Balsa Cored Walking Surfaces, Engineered Fabrics and Premium Resin
- Infused Fiberglass Structural Grid System with Molded Finish and Integrated Bilge Water Management System
- 5 Ply Resin Infused Composite Transom System with Patented Transom Reinforcement Grid
- Bronze Seacocks on all Underwater

Thru-Hull Fittings

- Stainless Clad Stalon Fittings on all above Waterline Thru-Hulls
- 1 1/4" 316L SS Low Profile Foredeck

Grab Rail

- 316L SS Drink Holders
- USB Power Ports
- Integrated Fender Storage Under Gunnel

TRANSOM FEATURES

- Two 316SS Dual Entry Transom Gates
- Integrated Transom Platform Extensions Outboard of Engines
- 316L SS Grab Rail on Port Platform Extension
- 3 Step Telescopic Boarding Ladder Mounted in Port Platform Extension
- Top Mount Removable Swimming Ladder on Starboard Platform Extension
- Recessed Cold Water Transom Shower with Pull Out Sprayer
- Molded Non-Skid Passage for Athwartship Access

AFT COCKPIT FEATURES

- Tranformational Aft Cockpit with Electrically Actuated Fore & Aft Sliding Bench Seat with Fold Down Backrest, Cup Holders, Storage Below and Weather Cover
- Courtesy Lights
- Machinery Access Hatch
- Molded One Piece Deck and Cockpit Liner with Tiara Custom Diamond Pattern

Non-Skid

- 316L SS Opening Port Light with Screen on Console to Starboard
- High Density White PVC Rubrail with Solid 316L SS Insert, Molded Rubrail Corners and 316L SS Transom Cap
- Two 10" Cleats on Stern and Four 10" Pop Up Cleats at Midship and Bow
- Self-Draining Cockpit

HARDTOP FEATURES

- Molded Fiberglass Full Beam Hardtop with Integrated Visor and Fiberglass Aft Supports
- Custom Windshield System with Tempered Curved Windshield, Tempered Side Glass and Fiberglass
 Frame
- One Windshield Wiper with Washer
- Molded Overhead Electronic Mounting Surface
- Folding LED Combination Anchor / All-Round Navigation Light
- Hardtop Hatch on Centerline
- Two Red/White LED Lights

FOREDECK FEATURES

- Anchor Locker with Flush Mounted Fiberglass Lid and Overboard Drain
- Integrated Thru-Stem Anchor System:
- Integrally Molded Thru-Stem Anchor

System with 316L SS Anchor Roller, 8"

Mooring Cleat and Safety Lanyard

Horizontal Windlass with Switch at Helm

and Handheld Remote in Anchor Locker

• 22lb Polished 316L SS Plow Style Anchor

Anchor Rode is 10' of 1/4" G4 Galvanized

Chain, and 200' of 1/2" 8-Plait Nylon Rope

with a Self-Righting Swivel

- U-lounge Forward Bow Seating with Clear Passage Forward, Moveable Armrests and Weather Cover
- Forward Bow FRP Table with Dedicated Storage under Forward Bow Seat

MID COCKPIT FEATURES

- Molded Fiberglass Aft Tilting Helm Console with Instrumentation Visor, Electronics Mounting Surface, Dual USB Charging Outlet, 13.5" Steering Wheel, Push Button Switches, Safety Lanyard and Weather Cover
- Teleflex® Sport Tilting Helm
- 316L SS Cup Holders on Helm Console
- Fold-Down Footrest for Port Companion Seat
- Molded Acrylic Companionway Access Door with 316SS Locking Latch
- Centerline Helm Seat with Electrically Actuated Fore and Aft Adjustment with Flip Up Bolster and Weather Cover
- Port and Starboard Companion Seats with Flip Up Bolsters
- Port Entry and Egress Platform with Safety Handrail for Raised Dock Access
- Mid Cockpit Galley:
- Drawer Unit Refrigerator
- Corian® Countertop

 Sink with Cold Water Faucet Mounted Below Corian® Cutting Board Cover Designated Storage Location for a 45 qt Carry-on Cooler (Cooler NOT Included) Dedicated Waste Receptacle Compartment • 120V Outlet with GFI Protection INTERIOR FEATURES Architectural Teak and Beechwood Interior Solid Teak Cabin Steps and Floor 120V Outlets in Cabin (1) and Head (1) • 12V LED Lighting in Cabin and Head • Full Fiberglass Hull Floor with Sound Dampening Insulation • Full Berth with Innerspring Mattress, Coverlet, Pillow Shams and Accent Pillows to Compliment Cockpit Accent Package Storage Below Berth **HEAD FEATURES** • Full Fiberglass Private Head Compartment with Non-Skid Floor and Integrated Shower with Curtain and Sump Pump

Full Frame Door

 Corian® Countertop with Sink and Faucet with Pullout for Shower Sprayer
VacuFlush® Toilet
Upper Vanity with Mirror
Lower Vanity Cabinet with Storage and
Waste Receptacle
• Exhaust Fan
INSTRUMENTATION, SAFETY & EQUIPMENT
• Tiara Custom 12V DC and 120V AC Electrical System with Master Distribution Panel in Interior Cabin
One 120V AC 30 Amp 50' Dockside Power Cord
• 12V Three Bank Battery System with Two Engine Batteries and Three House Batteries
Standard Stereo System:
• Fusion® Apollo Head Unit at Helm
JL Audio Digital Amplification
Six JL Audio Speakers:
• Two 6.5" Coaxials in Bow
Two 6.5" Coaxials in Hardtop Fwd
Two 6.5" Coaxials in Hardtop Aft
Electrical Bonding System

Zinc Sacrificial Anodes
One Isolation Transformer
Ritchie® SuperSport Compass
Lenco Electric Trim Tabs with Auto-Retract
 Three Automatic/Manual Electric Bilge Pumps with Monitors at Helm; One Forward, One Midship and One Aft
• Fresh Water System with Tank and Five GPM Pump
Holding Tank with Deck Discharge and Vent Filter
 Rotomolded HDPE Gasoline Fuel Tank with In-Line Tank Vent Filters, Fuel Shut-off Valves and Digital Level Indicator
Two Handheld Fire Extinguishers
One in Cockpit & One in Cabin
Smoke Alarm and Carbon Monoxide Detector in Interior Cabin
• Electric Trumpet Horn
• 12V Bow Thruster
• Six 5/8" x 30' Black Dock Lines
• Eight Tiara Sport Life Vests (Domestic Boats Only)
USCG Approved Electronic Flare
USCG/International LED Navigation Lighting

